PERFORMANCE DRIVEN



- Sexy, Sleek Styling, Affordable! -



UALITY THROUGH THE YEARS

Limited Lifetime Hull Warranty


CARAVELLE 1996

Throughout the past 50 years, over 50,000 families have experienced the excitement of Caravelle's performance, the assurance of Caravelle's quality, and the pleasure of Caravelle's innovations...

Caravelle continues to be a leader in state-of-the-art designs such as Eurosport styling and unique wraparound interior seating. Caravelle is Everybody's Boat Company, built with quality and integrity at a price that is affordable. Come aboard and EXPERIENCE THE EXCITEMENT OF CARAVELLE!

TABLE OF CONTENTS

Caravelle Quality	3
Interceptor 18CX	
Interceptor 20PBi	6
Interceptor 22SST	7



CARAVELLE 2016




Interceptor 24SST	8
Interceptor 24PCi	
Build-A-Boat	10
Models and	
MODEL FEATURES	11

*All pricing, standard features, options, and other information found within this brochure are subject to change at Caravelle Boat Group's discretion.

Caravelle Quality BUILT IN SINCE 1966.





Quality hand sewn upholstery.





rigid specifications cover 185 checkpoints.





OVER 50,000 FAMILIES THROUGHOUT **50 YEARS!**







Length	18'2"
Beam	86"
Weight	2500 lbs
Fuel Capacity	21 gal
Max HP	200
Max Persons	8

MSRP: \$32,768 National No Haggle Price:

\$26,624 SAVE: \$6,144!

*Price excludes Freight, Prep, & Options

MODEL FEATURES

- Premium Gelcote
- Digital Depth Finder
- Tilt Sport Steering Wheel
- · LED Light Sensitive Docking Lights
- 2 Bucket Seats With Bolster
- 3 Step Stainless Steel Boarding Ladder
- Premium Stereo System
- Stainless Steel Pkg. w/Recessed Cleats
- Sport Sundeck w/Walk-Thru Transom
- Full Low Profile Tinted
 Sport Windshield
- Standard 3.0 Mercruiser
- Power Steering
- Custom Fit and Painted Trailer
- 12 Volt Charging Port

* Shown with optional Bimini Top





*Some model features may require extra option charges to complete the required model package.

20 PBi



SPECIFICATIONS

Length	19'8"
Beam	96"
Weight	2900 lbs
Fuel Capacity	30 gal
Max HP	250
Max Persons	7

MSRP: \$44,848

National No Haggle Price:

\$37,399 SAVE: \$7,449!

*Price excludes Freight, Prep, & Options

MODEL FEATURES

- Premium Gelcote
- Extended Swim Platform
- · Fiberglass Liner Floor
- Digital Depth Finder
- Tilt Sport Steering Wheel
- LED Light Sensitive Docking Lights
- 2 Bucket Seats with Bolster
- 3 Step Stainless Steel Boarding Ladder
- Premium Stereo System
- Stainless Steel Pkg. w/Recessed Cleats
- Sport Sundeck w/Walk-Thru Transom
- Full Low Profile Tinted
 Sport Windshield
- Standard 4.5L Mercruiser 250HP w/ Fuel Injection
- Power Steering
- Custom Fit & Painted Trailer
- 12 Volt Charging Port





*Some model features may require extra option charges to complete the required model package.

2017 . January (Ed. 1)





Length	21'8"
Beam	102"
Weight	3400 lbs
Fuel Capacity	36 gal
Max HP	250
Max Persons	8

MSRP:52,485

National No Haggle Price:

\$43,738

SAVE:\$8,747!

Price Includes Boat & Motor Package *Price excludes Freight, Prep, & Options

MODEL FEATURES

- Premium Gelcote
- Huge Extended Swim Platform
- Fiberglass Liner Floor
- New Interceptor High End Decor Pkg.
- Custom Sport Package
- Digital Depth Finder
- Tilt Sport Steering Wheel
- LED Light Sensitive Docking Lights
- 2 Bucket Seats with Bolsters
- · 3 Step Stainless Steel Boarding Ladder
- Premium Stereo System w/LED Speakers
- Stainless Steel Pkg. w/Recessed Cleats
- Sport Sundeck w/Walk-Thru Transom
- Full Low Profile Tinted
 Sport Windshield
- Standard 4.5L Mercruiser 250HP w/ Fuel Injection
- Power Steering
- Easy Drain System
- 12 Volt Charging Port

* Shown with optional Bimini Top

halence





*Some model features may require extra option charges to complete the required model package.





Length	24'5"
Beam	100"
Weight	3500 lbs
Fuel Capacity	50 gal
Max HP	425
Max Persons	8

MSRP: \$58,198

National No Haggle Price:

\$48,499

SAVE: \$9,749!

Price Includes Boat & Motor Package *Price excludes Freight, Prep, & Options

MODEL FEATURES

- Premium Gelcote
- · Extended Swim Platform
- · Fiberglass Liner Floor
- Digital Depth Finder
- Tilt Sport Steering Wheel
- · LED Light Sensitive Docking Lights
- 2 Bucket Seats with Bolster
- 3 Step Stainless Steel Boarding Ladder
- Premium Stereo System
- Stainless Steel Pkg. w/Recessed Cleats
- Sport Sundeck w/Walk-Thru Transom
- Full Low Profile Tinted
 Sport Windshield
- Standard 6.0 300hp w/Bravo Drive
- Power Steering
- · Custom Fit & Painted Trailer
- 12 Volt Charging Port





*Some model features may require extra option charges to complete the required model package





Length	24'5"
Beam	100"
Weight	3500 lbs
Fuel Capacity	50 gal
Max HP	425
Max Persons	8

MSRP: \$61,498 National No Haggle Price:

\$51,249

SAVE: \$10,249!

Price Includes Boat, Motor, & Trailer Package *Price excludes Freight, Prep, & Options

MODEL FEATURES

- Premium Gelcote
- Extended Swim Platform
- Fiberglass Liner Floor
- Digital Depth Finder
- Tilt Sport Steering Wheel
- · LED Light Sensitive Docking Lights
- · 2 Bucket Seats with Bolster
- 3 Step Stainless Steel Boarding Ladder
- Premium Stereo System
- Stainless Steel Pkg. w/Recessed Cleats
- Sport Sundeck w/Walk-Thru
 Transom
- Full Low Profile Tinted
 Sport Windshield
- Standard 6.0 300hp w/Bravo Drive
- Power Steering
- Custom Fit & Painted Trailer
- 12 Volt Charging Port





*Some model features may require extra option charges to complete the required model package.



Boat Model Pricing	Option Pricing
Canvas Pricing	Trailer Pricing
Destination Charge	Dealer Prep

Total Price For My Boat:

D			0110
	$\mathbf{\Lambda}$		ONS

Sports Premium (Bimini Top, Bow Filler Cushion, Snap-in Carpet, Depth Finder, Pull-up Cleats, SS Cup Holders)	
Premium Touch Screen (DVD Player, Stereo, MP3, Bluetooth)	
Wakeboard Tower	
Premium Wakeboard Tower (Two Speakers, Amp)	
AC/DC 33qt Cooler/Heater (N/A All Models)	
Snap In Carpet	
Dash Mounted Compass	
Captain's Call Thru Hull Exhaust	
Ski Tower Bar	
Premium Sound Package (Subwoofer, Amp, Premium Speakers)	
	Snap-in Carpet, Depth Finder, Pull-up Cleats, SS Cup Holders) Premium Touch Screen (DVD Player, Stereo, MP3, Bluetooth) Wakeboard Tower Premium Wakeboard Tower (Two Speakers, Amp) AC/DC 33qt Cooler/Heater (N/A All Models) Snap In Carpet Dash Mounted Compass Captain's Call Thru Hull Exhaust Ski Tower Bar Premium Sound Package

WARRANTY

Boat Warranty, Lifetime Limited:
 * Limited Lifetime Stringer

* Limited 1 Year Bow to Stern

* Limited 1 Year Gelcote Warranty * Limited 2 Year Upholstery Warranty *Warranty to original owner. See Dealer for Details.

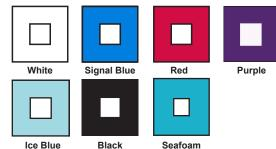
* Limited Lifetime Floor

CANVAS & TOP OPTIONS

Bimini Top	
Bimini Top for Wakeboard Tower	
Bow Cover 17' - 19'	
Bow Cover 20' - 25'	
Cockpit Cover 17' - 19'	
Cockpit Cover 20' - 25'	
Custom Mooring Cover 16' - 19'	
Custom Mooring Cover 20' - 24'	

1	TRAILER OPTIONS				
		17' - 19' Galvanized Trailer			
		20' - 22' Galvanized Trailer/Single Axle			
		20' - 22' Tandem Trailer/One Axel Brake			
		22' & up Tandem Trailer Single Brakes			
		22' & up Tandem Trailer Dual Brakes			
		Spare Tire and Carrier			

CHOOSE HULL SIDE COLOR OPTION



	Interceptor	Length	Beam	Approx wt	Draft	Fuel	Max HP		HullDead Rise	Persons
Т	18 CX	18'2"	86"	2500	16"	21	200	/	18 °	8
т	20 PBi	19'8"	96"	2900	18-22"	30	250	/	20 °	7
т	22 SST	21"	102"	3400	18-22"	36	250	/	20 °	8
	24 SST	24'5"	100"	3500	19-22"	50	425	/	20 °	8
	24 PCI	24'5"	100"	3500	19-22"	50	425	/	20 °	8

Steel WARLOCK Brand Galvanized option price upgrade available.

Prices do not include: Destination Charges, Prep Fees, Options, Tags / Taxes / & Title Fees

* Limited Lifetime Transom

* Limited Lifetime Hull * Limited 2 Year Canvas

2017 . January (Ed. 1)



MODELS AND STANDARD FEATURES

 S
 Standard Equipment

 O
 Option Equipment

 N
 Not Available

Cockpit Features	18 CX	20 PBi	22 SST	24 PCi	24 SST
Factory Warranty	S	S	S	S	S
Bench Seating w/ Sun Deck	S	S	S	S	S
Bow Filler Cushion	0	0	0	0	0
Bow Storage	S	S	S	Ν	S
Cockpit Courtesy Lights	S	S	S	S	S
Cockpit Table	Ν	Ν	Ν	Ν	Ν
Cooler	S	S	S	S	S
AC/DC Cooler	0	0	0	0	0
Full Fiberglass Liner	S	S	S	S	S
In-Floor Shi Locker	S	S	S	S	S
Port Glovebox	S	S	S	S	S
Snap-In Sea grass	0	0	0	0	0
Flip-Up Captains Seats w/ Bolster	S	S	S	S	S

Helm & Electrics Features	18 CX	20 PBi	22 SST	24 PCi	24 SST
Adjustable Tilt Steering	S	S	S	S	S
Custom Full Dash Instrumentation	S	S	S	S	S
12 Volt Charging Port	S	S	S	S	S
Auto Bilge Pump	S	S	S	S	S
Electronic Thru-Hull Exhaust				0	0
Zero Effort Racing Controls			0	S	S
Hour Meter	S	S	S	S	S
Marine Stereo	S	S	S	S	S
Premium Sound	0	0	0	0	0

Exterior Features	18 CX	20 PBi	22 SST	24 PCi	24 SST
Deck Hatches	N	Ν	Ν	S	N
Anchor Storage	S	S	S	S	S
Stainless Steel Trim Package	S	S	S	S	S
Extended Swim Platform	Ν	S	S	S	S
Wakeboard Tower	0	0	0	0	0
Premium Wakeboard Tower / Bullet Speakers / Light Bar / Amp	0	0	0	0	0
Bimini Top	0	0	0	0	0
Cockpit Cover / Bow Cover	0	0	0	0	0
Walk-Thru Curtain	0	0	0	Ν	0
Fun For All	S	S	S	S	S
Great Attitude from the Factory	S	S	S	S	S

Prices contained in this brochure, while accurate at time of printing, are subject to change. Some images are for demonstration only and may vary slightly from final product.







NMMA

Recreation Unlimited LLC

111 Mathews Dr Americus, GA 31709 855-444-BOAT www.caravelleboatgroup.com

